# Extruded Aluminum MCZE445



### **Product Information**

### Models

Blade Louvers 39° Z-Blade

MCZE445 4" (102

Price MCZE445 stationary louvers feature alloy 6063-T5 extruded aluminum blades. The louver features a "Z" blade profile in a 4" deep assembly with the blades positioned at a 45° angle. The drainable head and jambs enable the louver to achieve optimum air performance and water penetration ratings. This Z-blade louver is available with visible mullions that are joined with an extruded aluminum "I" connection, or continuous horizontal blades that utilize concealed blade braces and hidden vertical supports in place of jamb frames to present uninterrupted horizontal blade appearance.

#### **Features**

- "Z" Blade Profile.
- .081" Extruded Aluminum Blades and Frames.
- Nominal 40.8% free area (based on 48"x 48").
- · Integral perimeter caulking stop.
- 1/2" x 1/2" (12 x 12) 16 gauge Expanded Aluminum Bird Screen without frame.
- Continuous Blade Sections (invisible mullions).
- · Mill finish.


### **Options**

- · Welded Construction.
- Extended Sill (loose) 14 GA. Aluminum.
- Blank-offs are available in Aluminum with or without Insulation. Insulation is available in 1, 1.5, 2, or 3 thickness.
- Variety of Mounting options.
- · Exterior or Interior Frame Mounting.
- Variety of Bird Screens, Insect Screens and Frames available.
- Wide variety of Finishes: Baked Enamel, Prime Coat, Custom Finishes, Clear Anodized and Colour Anodized.
- Select from PRICE Colour Chart or provide colour sample to match.
- Note: Colour variations can be expected within the same order and even on the same louver due to the anodizing process.

### **Blade Louvers**

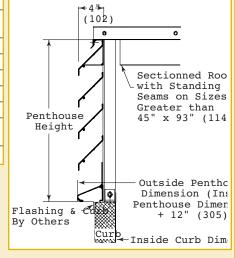
4" (102 mm) Deep

### MCZE445



|  | Louver Type                             | Continuous Blade                  |
|--|---|-----------------------------------|
|  | Material                                | Extruded Aluminum (Alloy 6063-T5) |
|  | Stationary Blade                        | .081" (2 mm)                      |
|  | Frame                                   | .081" (2 mm)                      |
|  | Louver Depth                            | 4" (102 mm)                       |
|  | Blade Angle                             | 45°                               |
|  | Wind Load                               | 25 psf (100 mph)                  |
|  | Free Area –<br>48" x 48" x 50.625" Unit | 27.51 sq.ft.<br>(2.556 sq.m.)     |
|  | Percent Free Area                       | 40.8%                             |
|  |   |                                   |

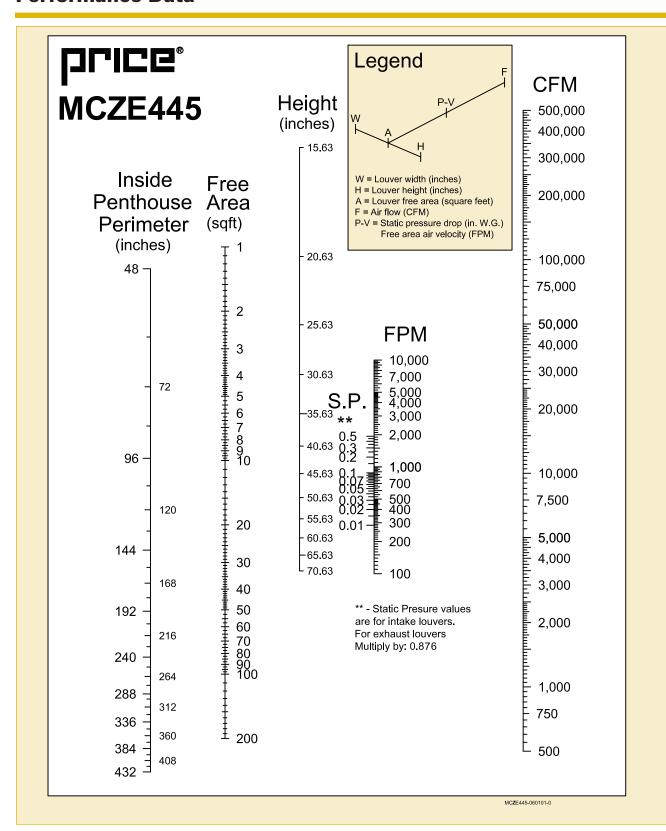
For performance information, please refer to page 5



### Extruded Aluminum - Fixed Blades MCZE445

45 Degree Z-Blades

### **Performance Data**



## Extruded Aluminum - Fixed Blades

# **MCZE445**

45 Degree Z-Blades



# Mitered Corners Penthouse 4" (102 mm) Deep

| Louver Type                             | Continuous Blade                     |
|---|--------------------------------------|
| Material                                | Extruded Aluminum<br>(Alloy 6063-T5) |
| Stationary Blade                        | .081" (2 mm)                         |
| Frame                                   | .081" (2 mm)                         |
| Louver Depth                            | 4" (102 mm)                          |
| Blade Angle                             | 45°                                  |
| Wind Load                               | 25 psf (100 mph)                     |
| Free Area –<br>48" x 48" x 50.625" Unit | 27.51 sq.ft.<br>(2.556 sq.m.)        |
| Percent Free Area                       | 40.8%                                |

Ratings do not include the effect of a bird screen.

### **Features**

- Unique bolted corner design affords excellent alignment of adjoining louver.
- Designed for snow load up to 50 psf (2,394 Pa), consult your local representative for higher loading.
- All welded construction: minimum 1" fillet welds.
- Nominal 41% free area (based on 48" x 48" x 50.625").
- · Optional bird and insect screens available.
- Optional insulated roof and roof curbs are available.
- Optional Duracron, Duranar and Duranar-XL baked enamel finish as per our standard color chart or any custom color.



### MCZE445 Blade Louvers

4" (102 mm) Deep



